# FrameWork

### Freestanding Panel System







#### FrameWork

Define your space within the ever changing office environment with **FrameWork**, an **IN-STOCK**, commercial grade, quick to install, freestanding modular panel system from **IDL**.

#### Simple, durable, and affordable.

- ✔ Great competitive pricing!
- ✔ Contemporary clean aesthetic
- ✔ Fast and easy to install/reconfigure
- ✓ Large range of sizes
- ✓ Tackable panel surface
- ✔ Built-in raceway for wire management
- ✓ Large range of accessories includes storage and electrical components
- Sizes co-ordinate with HDL and Heartwood Manufacturing Ltd metric furniture (not exclusively)

Cover:

 $\ensuremath{\text{Layout \#7}}$  feat. HDL Innovations series in Evening Zen, with Jupiter series Teem Mid-back chairs

Below left to right:

Layout #9 feat. HDL Titan in Hardrock Maple, with100 series LCD single monitor arm Layout #8 feat. HDL Innovations in Sugar Maple, with 100 series LCD dual monitor arm

Layout #4 feat. HDL Innovations in Autumn Maple



#### Designed to last, and **shipped fast.**

When you choose **IDL**, you choose high quality, price sensitive products that are **IN-STOCK** and ready for next day shipping.

Embrace the Heartwood Advantage.



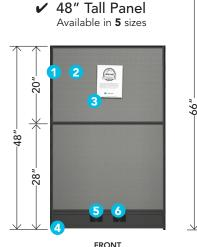
www.heartwooddl.com



#### FrameWork panels build your workspace solution.

Mix-and-match FrameWork panels. Available in a multitude of widths with 48" and 66" tall options.

- 1. Powder coated 2 3/8" extruded aluminum frame
- 2. Fabric exterior over an engineered wood block panel
- 3. Tackable and noise absorbing EVA foam panel (above work surface only)
- 4. 2 easy to adjust levelers included per panel
- 5. 1 grommet on 24" wide panels, 2 on wider panels
- 6. Optional phone/internet or power into grommet



✓ 66" Tall Panel Available in **8** sizes

FRONT

80

✓ 66" Tall Clear Glaze Panel Available in **3** sizes 

**Ø** 

FRONT

END

20


00

.0

#### **Connecting posts** support your desired configuration.

4 different FrameWork posts, all available in 48" and 66" high options.

✓ Square 2 Way Post ✓ Square 3 Way Post To create an 'L' shape




✓ Square 4 Way Post

To create an ' $\mathbf{X}$ ' shape

✓ Triangle 3 Way Post

To create a '**T**' shape





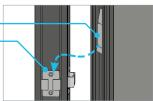


Layout #9 feat. HDL Titan furniture in Hardrock Maple, with 100 series LCD single monitor arm

Layout #3 (x2) feat. HDL Innovations furniture in Royal Mahogany, with Jupiter series Teem Mid-back chairs and 100 series LCD dual monitor arms

#### FastClip easy-to-assemble panel to **post system** for fastest install in the industry.

Panel male connector Post female connector



- Easy to connect multiple height panels and posts
- Preinstalled clips on panels and posts
- Creates a secure stable connection

#### Built-in wire management raceway to contain and clean up the clutter.

- Wire management in the bottom of all panels
- Easy to open bottom cover and side aluminum profile
- Various optional electrical components available

#### Panel hung storage maximizes your work space.

**FrameWork** has 2 panel hung storage options that fit onto 30 and 36" panels only.

- 1. Adjustable height powder coated steel cabinet
- 2. Adjustable height 1" melamine shelf

#### Sample layouts. Ideas of how to shape your space.

For flexibility, choose FrameWork. Select from a layout below or create your own.

- ✓ Wrap around free standing desks
- ✓ Define borders within a room
- ✓ Team with ₩ and Heartwood or use with any existing freestanding furniture



FrameWork Layout #11 combined with Heartwood Manufacturing 850 series Layout #14 in Grey Dusk and Pure White

















11 combined with Heartwood 850 series

#### **IN-STOCK components** can create a private haven in the open office landscape.

FrameWork's various modular components can be configured to create a variety of functional settings to suit your environment.

- The component list is current at time of print
- Check online at heartwooddl.com/series/26/framework for up to date information







48" Tall Panel 5 sizes from 24 - 48" wide

66" Tall Clear Glazed Panel 3 sizes from 24 - 36" wide







Panel Connecting Kit Wall Mount Bracket Set





Overhead Storage Cabinet

Electrical Jumper

15 Amp Power Cord



Charcoal

Grey





9



10

11











66" Tall Panel



Layout #5 feat. HDL Innovations in Evening Zen





Square Connecting Posts



Flush Wall Mount Bracket Set



Electrical Y Connector

Power Block with Mounting Bracket

Triangle

Connecting Post

Gable Bracket Set





Overhead Shelf Set



Duplex Receptacle



CAT 6 Jack Kit

#### FrameWork neutral finishes match any office interior.

- Charcoal colour powder coated frames/posts/storage
- Commercial grade 100% polypropylene woven grey fabric panels
- Custom fabrics are available with adequate volume and lead time

## Select **HDL** FrameWork series, and **embrace the Heartwood Advantage.**

- ✓ Knowledgeable customer service reps
- ✔ On time delivery
- Additional packaging and care is taken to eliminate freight damage
- ✓ Satisfaction guaranteed
- ✓ View stock levels online
- ✓ Limited LIFETIME Warranty

HDL is pleased to offer a limited lifetime warranty on all laminate products. For specific series warranty details, please refer to the downloadable Limited Lifetime Warranty document online.



MITE

#### ✓ The IN-STOCK Advantage

HDL is committed to maintaining stock at all times. Every effort will be made to ensure these products are available.

#### ✓ ECO Story

HDL is committed to supplying office furniture products in an environmentally responsible manner. We are proud to partner with like-minded corporate citizens who align environmental stewardship with their company's core values and goals.



#### Heartwood Distributors Ltd.

Choose high quality, price sensitive products that are **IN-STOCK** and ready for next day shipping.

#### www.heartwooddl.com

- A 251 Adams Rd, Kelowna, BC V1X 7R1
- т 1 800 567 3060
- **F** 250 765 1213

Contact your local dealer:





